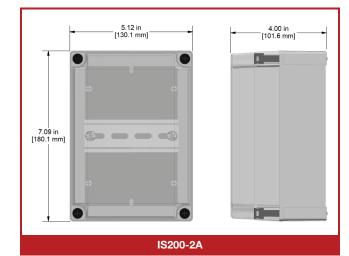


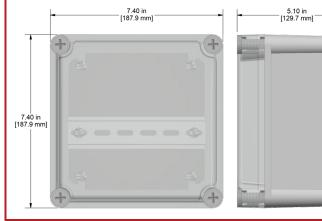


Product Features

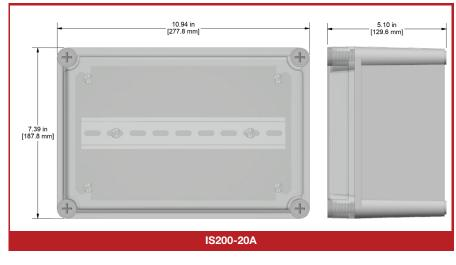
Compatible with both IS111 accelerometer and IS151 proximity probe barriers

Includes Din Rail for easy mounting of barriers





IS200-10A



Ordering Information

